### VII. STANDING COMMITTEES

# **F–2**

### B. Finance, Audit and Facilities Committee

### Grant and Contract Awards Summary - February 2013

### **RECOMMENDED ACTION**

It is the recommendation of the administration and the Finance, Audit and Facilities Committee that the Board of Regents accept the Grant and Contract Awards of \$1,000,000 or more as presented in the attached report.

Attachment Grant and Contract Awards Summary – February 2013

# **Grant and Contract Awards Summary**

to

The Board of Regents

of the

**University of Washington** 

for

### February 2013

**Office of Research** 

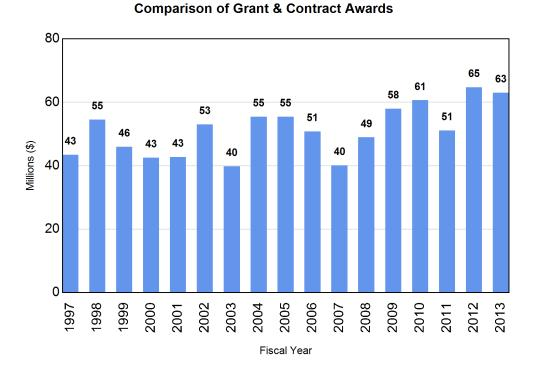
**Office of Sponsored Programs** 

The numbers provided in this report are subject to adjustment at the time that the Annual Report of Sponsored Activity is published. The changes would reflect modifications and additions to existing awards.

**ATTACHMENT** 

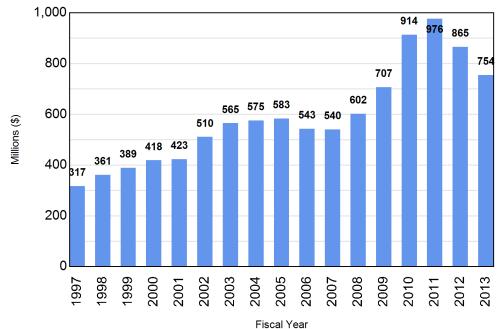
### Table of Contents

Graphical Summary of Award Activity	3
Summary of Grant and Contract Awards	4
Comparison of Grants and Contract Awards by Agency	5
Comparison of Grants and Contract Awards by School/College	6
Summary of Grant Awards – Excluding Private Awards	8
Summary of Grant Awards - Private Awards	9
Summary of Contract Awards	10
Report of Grant & Contract Awards over \$1,000,000	11

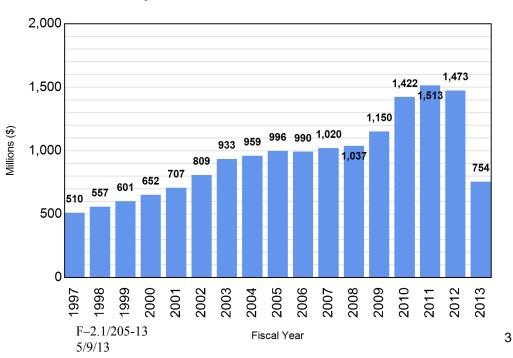


**February Only** 

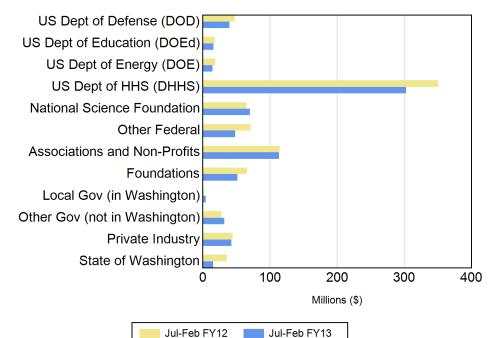
### **Fiscal Year to Date** Comparison of Grant & Contract Awards



### **Complete Fiscal Year** Comparison of Grant & Contract Awards



### **Fiscal Year to Date** Two-Year Comparison of Grant and Contract Awards



Fiscal Year 2012-2013					
	RESEARCH A	ND OTHER	TRAINING		Total
Month	Federal	Non-Federal	Federal	Non-Federal	Grants and Contracts
July	\$ 63,287,280	\$ 18,323,480	\$ 6,096,881	\$ 1,019,024	\$ 88,726,660
August	\$ 95,530,390	\$ 28,646,810	\$ 6,407,729	\$ 722,138	\$ 131,307,100
September	\$ 101,729,700	\$ 31,174,910	\$ 5,665,848	\$ 162,660	\$ 138,733,100
October	\$ 58,093,380	\$ 26,190,450	\$ 9,919,787	\$ 2,959,865	\$ 97,163,480
November	\$ 32,093,950	\$ 46,816,510	\$ 1,362,555	\$ 6,452,774	\$ 86,725,780
December	\$ 30,726,470	\$ 31,174,950	\$ 482,764	\$ 1,130,673	\$ 63,514,860
January	\$ 42,785,840	\$ 41,735,090	\$ 181,999	\$ 273,891	\$ 84,976,820
February	\$ 37,279,300	\$ 23,888,090	\$ 1,152,100	\$ 643,152	\$ 62,962,640
FY13 to Date	\$461,526,317	\$247,950,279	\$31,269,663	\$13,364,177	\$754,110,436
FY12 to Date	\$537,864,797	\$279,186,845	\$34,729,802	\$13,326,688	\$865,108,133
Over (Under) Previous Year	(\$76,338,480)	(\$31,236,566)	(\$3,460,139)	\$37,488	(\$110,997,696)

### Summary of Grant and Contract Awards

Agency	Jul-Feb FY12	Jul-Feb FY13		
US Department of Defense (DOD)	\$ 47,744,643	\$ 39,883,062		
US Department of Education (DOEd)	\$ 18,043,049	\$ 16,174,178		
US Department of Energy (DOE)	\$ 18,880,811	\$ 14,793,934		
US Department of Health and Human Services (DHHS)	\$ 351,057,948	\$ 302,895,473		
National Science Foundation (NSF)	\$ 65,248,569	\$ 70,436,095		
Other Federal	\$ 71,619,579	\$ 48,613,239		
Subtotal for Federal :	\$ 572,594,599	\$ 492,795,980		
Associations and Non-Profits	\$ 114,902,499	\$ 114,023,443		
Foundations	\$ 66,222,904	\$ 51,902,686		
Local Government (in Washington)	\$ 2,338,102	\$ 4,482,799		
Other Government (not in Washington)	\$ 28,144,475	\$ 32,187,211		
Private Industry	\$ 44,754,898	\$ 42,862,605		
State of Washington	\$ 36,150,656	\$ 15,855,711		
Subtotal for Non-Federal :	\$ 292,513,533	\$ 261,314,456		
Grand Total :	\$ 865,108,133	\$ 754,110,436		

### Comparison of Grant and Contract Awards by Agency Fiscal Years 2011-2012 and 2012-2013

Amount of Increase (Decrease) :	(\$ 110,997,696)
Percent of Increase (Decrease) :	(12.8 %)

### Comparison of Grant and Contract Awards by School/College

### Fiscal Years 2011-2012 and 2012-2013

School/College			Jul-Feb FY12	Jul-Feb FY13
Upper				
Campus	Architecture and Urban Planning		\$ 875,504	\$ 1,566,910
	Arts and Sciences		\$ 56,701,535	\$ 55,531,496
	College of the Environment		\$ 102,296,928	\$ 83,579,105
	Computing & Communications			\$ 300,000
	Director of Libraries		\$ 5,336,571	\$ 96,806
	Education		\$ 16,365,872	\$ 20,288,021
	Educational Outreach		\$ 50,000	\$ 92,000
	Engineering		\$ 68,479,536	\$ 61,668,268
	Evans School of Public Affairs		\$ 1,665,846	\$ 4,479,434
	Executive Vice President			\$ 10,000
	Foster School of Business		\$ 282,543	\$ 752,985
	Graduate School		\$ 3,130,591	\$ 3,721,236
	Information School		\$ 3,952,729	\$ 5,228,138
	Law		\$ 3,602,575	\$ 354,240
	Office of Research		\$ 37,368,240	\$ 44,300,230
	Provost		\$ 29,468	\$ 100,000
	Social Work		\$ 12,775,280	\$ 15,665,207
	Undergraduate Education		\$ 939,534	\$ 252,563
	VP Minority Affairs		\$ 9,050,947	\$ 6,418,342
	VP Student Life		\$ 46,000	\$ 23,498
		Subtotal :	\$ 322,949,698	\$ 304,428,478
Health				
Sciences	Dentistry		\$ 2,162,561	\$ 3,046,309
	Health Sciences Admin		\$ 1,690	
	Medicine		\$ 404,470,747	\$ 353,095,360
	Nursing		\$ 8,854,792	\$ 5,123,105
	Pharmacy		\$ 18,937,068	\$ 11,511,991
	Public Health		\$ 75,080,032	\$ 56,447,128
		Subtotal :	\$ 509,506,890	\$ 429,223,893
Special				
Programs	Alcohol and Drug Abuse Institute	)	\$ 2,665,788	\$ 1,836,684
	CHDD Administration		\$ 6,416,067	\$ 3,653,199
	Regional Primate Center		\$ 18,575,196	\$ 6,352,175
		Subtotal :	\$ 27,657,051	\$ 11,842,058
Other UW				
Campuses	Bothell		\$ 3,895,504	\$ 6,232,132
	Tacoma		\$ 1,098,990	\$ 2,383,875
			÷ .,500,000	÷ _,000,010

Assuming acceptance of all awards by the Board of Regents 6

School/College		Jul-Feb FY12	Jul-Feb FY13
Other UW Campuses	Subtotal :	\$ 4,994,494	\$ 8,616,007
	Grand Total :	\$ 865,108,133	\$ 754,110,436

#### **Summary of Grant Awards**

#### Fiscal Year 2012-2013

**RESEARCH AND OTHER** TRAINING Month Federal **Non-Federal** Federal Non-Federal **Total Grants** \$0 \$70,852,180 July \$62,351,620 \$ 2,403,687 \$ 6,096,881 August \$ 91,723,700 \$ 3,193,595 \$ 6,378,898 \$137,830 \$101,434,000 September \$ 3,356,014 \$101,035,700 \$ 92,127,540 \$ 5,475,443 \$76,694 October \$54,136,740 \$ 5,507,575 \$ 9,919,787 \$1,588,030 \$71,152,130 November \$24,632,230 \$ 2,542,720 \$1,362,555 \$5,783,143 \$34,320,650 December \$0 \$31,766,710 \$23,716,690 \$7,567,248 \$482,764 \$ 4,114,550 January \$40,779,520 \$160,000 \$ 169,946 \$45,224,010 February \$ 36,869,970 \$ 5,103,571 \$1,152,100 \$519,143 \$43,644,790 Year to Date \$426,338,000 \$ 33,788,960 \$31,028,430 \$ 8,274,786 \$499,430,200

Excluding private awards from Foundations, Industry, Associations and Others

### Summary of Grant Awards

#### Fiscal Year 2012-2013

Month	RESEARCH AND OTHER	TRAINING	Total Grants
July	\$ 8,614,872	\$ 360,854	\$ 8,975,726
August	\$ 21,030,180	\$ 87,229	\$ 21,117,410
September	\$ 23,906,580	\$ 80,966	\$ 23,987,550
October	\$ 13,564,360	\$ 1,330,680	\$ 14,895,040
November	\$ 35,451,130	\$ 604,631	\$ 36,055,760
December	\$ 17,214,480	\$ 1,050,346	\$ 18,264,830
January	\$ 31,868,170	\$ 85,001	\$ 31,953,170
February	\$ 8,390,184	\$ 124,009	\$ 8,514,193
Year to Date	\$ 160,040,000	\$ 3,723,716	\$ 163,763,700

Private awards from Foundations, Industry, Associations and Others

Summary of Contract Awards					
Fiscal Year 2012-2013					
	RESEARCH AND OTHER TRAINING			Total	
Month	Federal	Non-Federal	Federal	Non-Federal	Contracts
July	\$ 935,659	\$ 7,304,925	\$ 0	\$ 658,170	\$ 8,898,754
August	\$ 3,806,685	\$ 4,423,034	\$ 28,831	\$ 497,079	\$ 8,755,629
September	\$ 9,602,160	\$ 3,912,312	\$ 190,405	\$ 5,000	\$ 13,709,880
October	\$ 3,956,642	\$ 7,118,512	\$ O	\$ 41,155	\$ 11,116,310
November	\$ 7,461,719	\$ 8,822,660	\$ O	\$ 65,000	\$ 16,349,380
December	\$ 7,009,779	\$ 6,393,217	\$ 0	\$ 80,327	\$ 13,483,320
January	\$ 2,006,323	\$ 5,752,365	\$ 21,999	\$ 18,944	\$ 7,799,630
February	\$ 409,332	\$ 10,394,330	\$ 0	\$ O	\$ 10,803,670
Year to Date	\$ 35,188,300	\$ 54,121,360	\$ 241,235	\$ 1,365,675	\$ 90,916,570

## Report of Grant and Contract Awards of \$1,000,000 or More

### February 2013

**Requiring action of** 

The Board of Regents

of the

**University of Washington** 

Office of Research

**Office of Sponsored Programs** 

US Dep	artmen	t of Energy (DOE)		
US	Departi	nent of Energy (DOE)		
	To:	David B. Kaplan, Director Inst Nuclear Theory		\$ 2,464,000
	For:	National Institute for Nuclear Theory		
	Eff:	3/1/2009	Classified: No	
	To:	Mary Lidstrom, Vice Provost Office Of Research		\$ 2,723,720
	For:	Bio-GTL: Novel Biocatalyst for Conversion of Natura Fuel		
	Eff:	2/1/2013	Classified: No	
	Total fo	or US Department of Energy (DOE):		\$ 5,187,720
Tot	al for U	S Department of Energy (DOE):		\$ 5,187,720
US Dep	partmen	t of Health and Human Services (DHHS)		
Cer	nters fo	r Disease Control and Prevention (CDC)		
	To:	Scott Barnhart, Professor Global Health		\$ 1,528,034
	For: Eff:	Reducing new HIV infections in Bonjanala Platinum Segomotsi Momapti, North West Province, Republic 9/30/2012		
	То:	Scott Barnhart, Professor Global Health		\$ 1,900,000
	For:	Establishing and Strengthening COEs as Regional H	Health System	
	Eff:	Hubs 9/30/2012	Classified: No	
	Total fo	or Centers for Disease Control and Prevention (CI	DC):	\$ 3,428,034
Nat	ional In	stitutes of Health (NIH)		
	To:	Samuel I Miller, Professor Microbiology		\$ 7,017,888
	For:	NW Regional Center of Excellence in Biodefense an	nd Emerging	
	Eff:	Infectious Diseases 3/1/2013	Classified: No	
	Nationa	al Institute of Child Health and Human Development (	NICHD)	
	To:	VIRGINIA Wise Berninger, Professor Dept Of Education		\$ 1,410,532
	For:	Defining and Treating Written Language Disabilities		
	Eff:	12/1/2012	Classified: No	
		Total for National Institute of Child Health and Huma (NICHD):	an Development	\$ 1,410,532

US De	epartme	ent of Health and Human Services (DHHS)		
	-	Institutes of Health (NIH)		
	Natio	nal Institute of General Medical Sciences (NIGMS)		
	To:	Carl Blau, Professor Department Of Medicine		\$ 1,981,899
	For:	Self renewal and differentiation of pluripotent stem	cells	
	Eff:	12/17/2012	Classified: No	
		Total for National Institute of General Medical Scie	nces (NIGMS):	\$ 1,981,899
	Total	for National Institutes of Health (NIH):		\$ 10,410,319
Т	otal for	US Department of Health and Human Services (DI	HHS):	\$ 13,838,353
Total	for Fed	eral:		\$ 19,026,073
Other Go	vernme	nt (not in Washington)		
U	niversit	y of Michigan, Ann Arbor		
	To:	Peter Nelson, Professor Department Of Medicine		\$ 1,364,000
	For:	Precision Therapy of Advanced Prostate Cancer		
	Eff:	8/1/2012	Classified: No	
	Total	for University of Michigan, Ann Arbor:		\$ 1,364,000
Total	for Oth	er Government (not in Washington):		\$ 1,364,000
Total Pub	lic Grar	nts:		\$ 20,390,073
		Detail of Contract Awards		
Private In	dustry			
0	ceanGa	te, Inc.		
	To:	Robert T Miyamoto, Associate Director Applied Physics Lab		\$ 4,983,589
	For:	Deep Ocean Exploration Submersible		
	Eff:	2/22/2013	Classified: No	
	Total	for OceanGate, Inc.:		\$ 4,983,589
Total	for Priv	ate Industry:		\$ 4,983,589
Total Con	tracts:			\$ 4,983,589